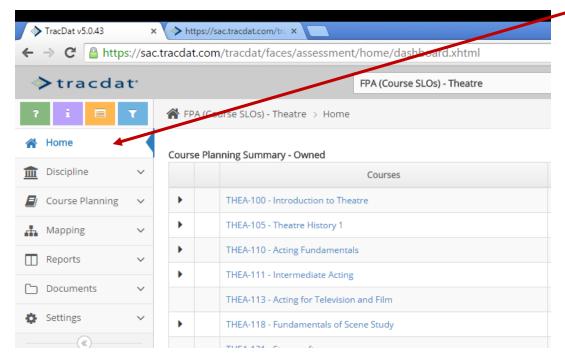
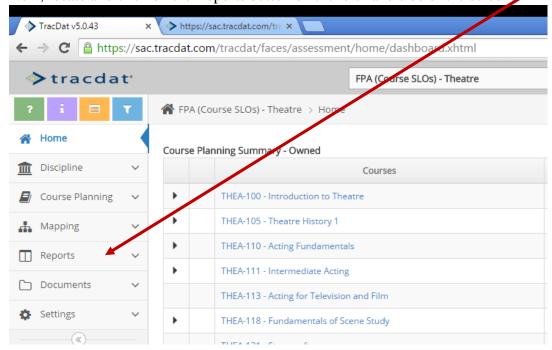
How to generate reports in TracDat?

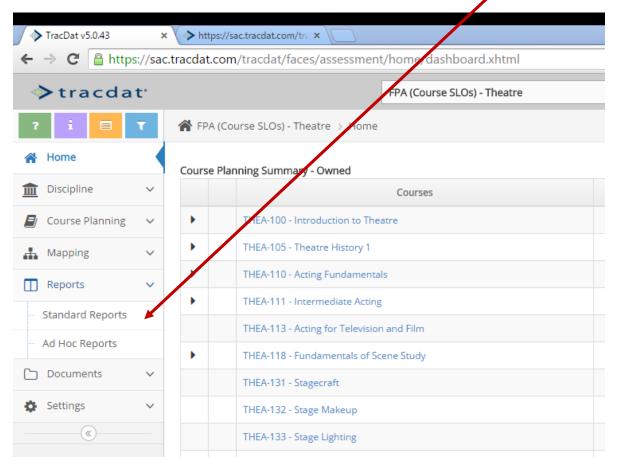
Make sure that you are at the Home screen to display all courses as seen on the example below:



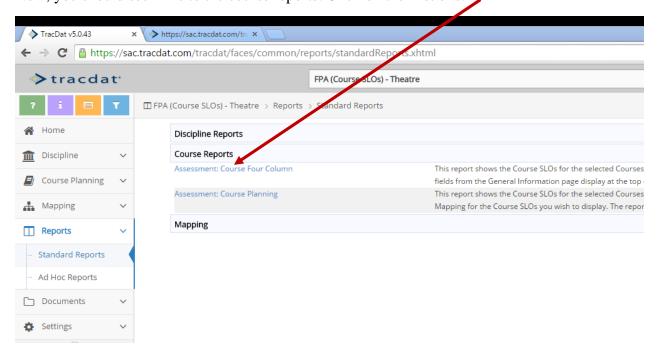
Now, locate and click on the Reports button on the left hand side of the screen:



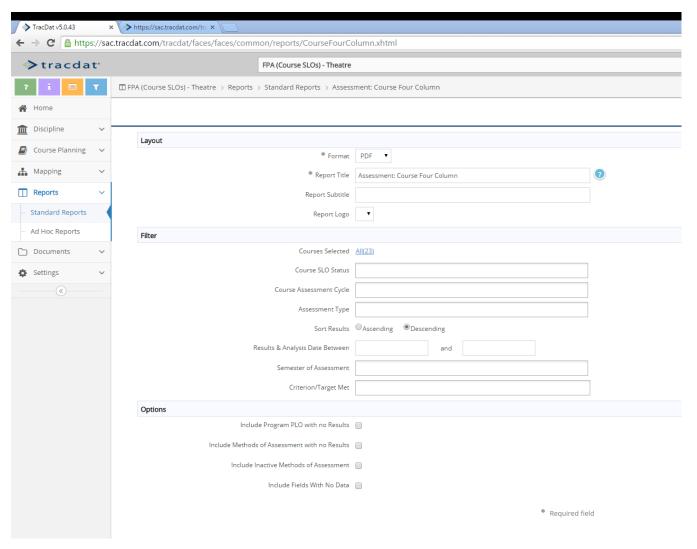
This will open a sub menu for reports. Please click on Standard Reports:



Now, you should see links to the course reports. Click on the first one:



Here you can enter options for report generation. If not sure, please leave them all in default settings:



To generate a report click on: Open Report on the right hand side of the screen:

A TracDatuS 0.43	Shitne lieue traedate y V Shitne lieue traedate y V Shitne lieue traedate y V	Mational Institute (c. w. V. Duttino Studente In. w. V. Arrignment Library	y V Aradamir Sanata C y V O erro california com y V D CCCCCO C	airth is x P CCCCSSAA Institut. x A - 67 X
TricDat v5.043 x > https://sactracedat. x > https://sactracedat. x > https://sactracedat. x > https://sactracedat. x ht				
→ tracdat	FPA (Course SLOs) - Theatre		*	↑ 0 ≜ Welcome, →
? i 🗏 T	☐ FPA (Course SLOs) - Theatre → Reports → Standard Reports → Assess	ment: Course Four Column		
A Home				☐ Open Report ▼
<u>m</u> Discipline ~	Layout			
Course Planning V		PDF ▼		
♣ Mapping ∨	* Report Title	Assessment: Course Four Column	•	
Reports ~	Report Subtitle			
 Standard Reports 	Report Logo	•		
- Ad Hoc Reports	Filter			
☐ Documents ∨	Courses Selected	<u>Ali(23)</u>		
Settings V	Course SLO Status			
	Course Assessment Cycle			